product

Information on compact burners



Weishaupt oil burners, WL10 to WL40 (30 - 570 kW)

Hot for quality

Technological progress is our motivation. It has been driving us for more than 50 years to set new standards for the combustion industry.

Weishaupt's own Research and Development Centre is constantly working both on new developments and on the optimisation of exisitng products.

It is our goal and our responsibility to go above and beyond current legislative requirements in developing combustion systems which produce ever lower emissions, save ever more energy, and in so doing combine ecology and economy in a practical manner.

Therefore, not only do we invest in research and technology but we also only ever work with the best materials using the latest tools, and we carry out meticulous quality control checks.


It has been proven over a million times in the field that heating specialists and customers hold Weishaupt burners to be reliable, long-lasting, environmentally friendly, and technologically advanced; a fact also borne out by our numerous prizes for design and innovation.

Every day, more than 600 burners are manufactured at our ultra-modern production facilities in Schwendi in southern Germany. Every single burner undergoes a mechanical and electrical function test. The combination of technology with an effective quality-control system safeguards Weishaupt's reknowned reputation for quality.

A new burner is always an investment in the future. Costs need to be well-balanced against use, but the final deciding factors for long-term success are quality, technology and safety. Deciding on a Weishaupt burner is a safe investment in the future.



The very latest research and production methods and rigourous quality control ensure the quality for which Weishaupt is reknowned





A hallmark of practical combustion technology



Coded plugs for safe electrical connection



All components are easily accessible



Simple commissioning and diagnosis

A safe investment in the future

Reliable and economical: The millionfold success of Weishaupt's compact burners is the result of an unrelenting orientation towards quality and customer satisfaction. The technology has been constantly developed and improved over decades.

The latest production methods and stringent quality checks of all products ensure Weishaupt's reputation for quality. In choosing Weishaupt you are making a safe investment in the future.

Large capacity range

The large capacity range of 30 to 550 kW makes the burners suitable for a wide range of heat exchangers.

Electronic ignition

The W-ZG 01 ignition unit used on all Weishaupt W-series burners is very energy efficient and extremely reliable.

Digital combustion management for reliability and ease of use

Weishaupt is a pioneer in this field. Digital combustion management offers greater ease of use and simple servicing, even greater relaibility in operation, and, last but not least, an extremely attractive price/capacity ratio. Furthermore, this intelligent technology enables the burner to be integrated with complex building management systems.

Outstanding service

Weishaupt has an extensive worldwide sales and sevice network. Customer service is available around the clock. Optimal in-house training by Weishaupt ensures our service technicians are of the highest calibre.

Service case

The Weishaupt servicing case for burner sizes up to WL20 combines the sensible storage of spare parts with optimal service readiness. All the parts needed for repairs and service work are clearly arranged in this handy and robust plastic case.

Proven quality

All burners are tested by an independent body and conform to the following standards and EU directives:

- EN 267
- Machinery Directive 98/37/EC
- Electromagnetic Compatability Directive 89/336/EEC
- Low Voltage Directive 73/23/EEC
- Boiler Efficiency Directive 92/42/EEC

LN version burners also comply with:

- Germany's Bundesimissions-Schutzverordnung (Federal Imission Control Act - 1.BImSchV)
- Switzerland's Luftreinhalte-Verordnung (Clean Air Act - LRV)

Digital combustion management: reliable and easy to use



All Weishaupt W series burners are fitted as standard with digital combustion managers, whose microprocessors control and monitor all burner functions. Consequently, Weishaupt burners are easy to use, precise, and reliable.

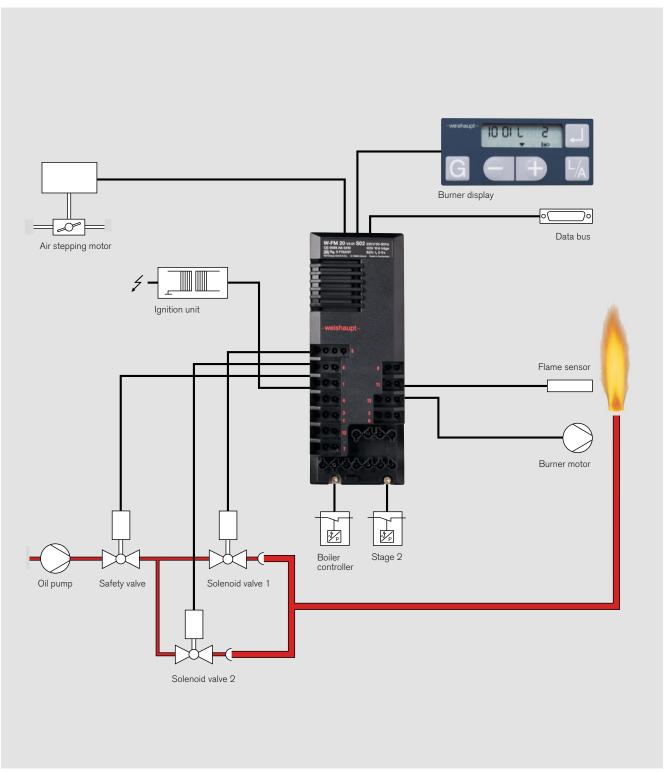
The digital combustion managers also offer the possibility of communicating with other systems via an integrated eBUS port. This enables a heating engineer to monitor the operation of the burner and remotely diagnose any errors.

The key points:

- The utilisation of identical units for gas and oil-fired burners simplifies commissioning and reduces the number of spares required.
- Non-interchangeable plugged connections ensure the correct electrical connection of all components
- Electrical remote reset is possible
- Safety is ensured through the use of two microprocessors (reciprocal monitoring)
- Vari-coloured LED lamp to indicate burner operational stage and fault conditions (WL10 and WL20)
- LCD display with interrogation, servicing, and parameterisation functions. The burner can be set directly via the operating keys (WL30 and WL40)

- Suitable for continuous operation of hot water plant (controlled shutdown and restart every 24 hours)
- Suitable for air heaters and Group II and III steam boilers
- The integrated eBUS interface offers the following functions:
 - Connection to a PC for display of the operational sequence and the setting of functional parameters
 - Remote monitoring and diagnosis via a self-dialling modem
 - Connection to modern building management systems
 - Prepurge time can be set from a PC via the eBUS interface

| Digital combustion management General system overview | W-FM 05 | W-FM 10 | W-FM 20 | W-FM 21 | | |
|--|------------------------------|---------------------------|---------------------------|---------------------------|--|--|
| Controller for intermittent operation | • | • | • | • | | |
| Controller for continuous operation | | | | • | | |
| Flame sensor for intermittent operation | QRB | QRB | QRB | QRB | | |
| Flame sensor for continuous operation | | | | QRB | | |
| Servomotor with stepping motor | | • | • | • | | |
| Single-fuel operation | • | • | • | • | | |
| Removable operating unit (max. distance) | | | 10 m | 10 m | | |
| Fuel consumption meter | | | • 1) | ● ¹⁾ | | |
| eBUS interface | • | • | • | • | | |
| Available on burner models | WL10 WL20 single-stage | WL10 WL20 two-stage | WL30 WL40 two-stage | WL30 WL40 two-stage | | |



Example of digital combustion management on WL40

Trustworthy technology

Even with its cover removed, the burner is visually impressive. All its components are clearly arranged, and the electrical connections are obvious and non-interchangeable. The technology makes a good impression because it is typical Weishaupt.

Compact construction

The WL burners' compact construction means they can be easily installed by one person. Installation costs have been reduced to a minimum.

Weishaupt nozzle-shut-off system

All Low NO_x burners are equipped with the Weishaupt nozzle-shut-off system. This ensures a tight oil shut off at the nozzle assembly, preventing any drips after the burner has been switched off.

Low NO_x version

There are Low NO_x versions available for all WL burners. A specially designed mixing head produces an intensive internal flue-gas reciriculation, resulting in exemplary emission levels.

Sound attenuated air inlet

The transverse fan has a sound attenuated air inlet. These burners therefore operate particularly quietly.

Electronically controlled air damper

The electronically controlled air damper closes at burner shutdown to hinder the cooling-down of the combustion chamber.

Sevicing position

A special bracket enables the burner to be put into a servicing position, which allows easy access to the burner and mixing assembly.

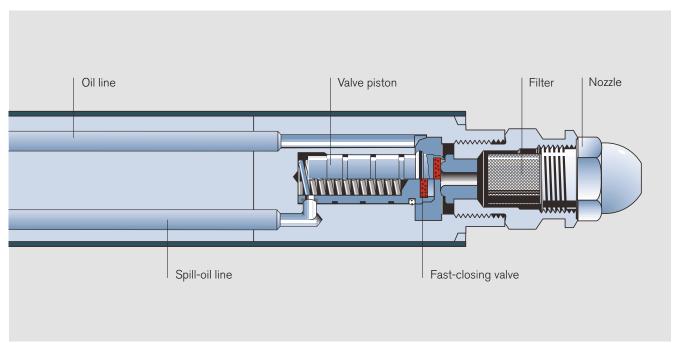
Common platform

The common platform principle used with W-series burners simplifies the provision and storage of spare parts.

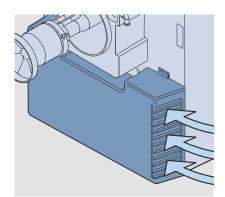
Diagnosis via laptop

A special software package and connection cables are available for interrogating the combustion manager. Combustion optimisation and fault analysis can thus be carried out easily via a laptop computer.

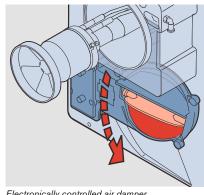




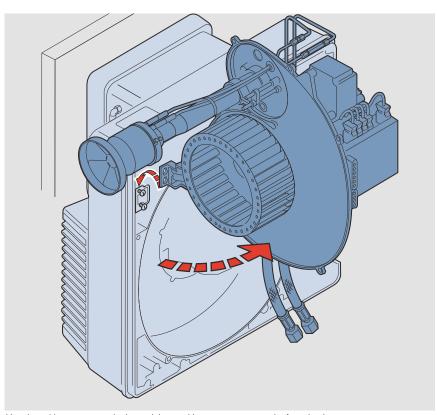
Weishaupt nozzle-shut-off system



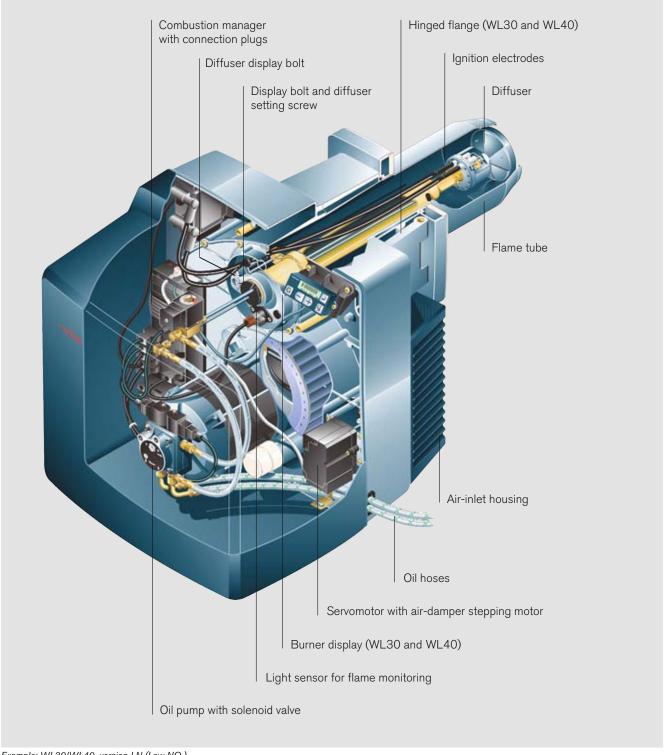
Sound-absorbing air inlet housing



Electronically controlled air damper



Housing with components in the sevicing position: easy access to the fan wheel



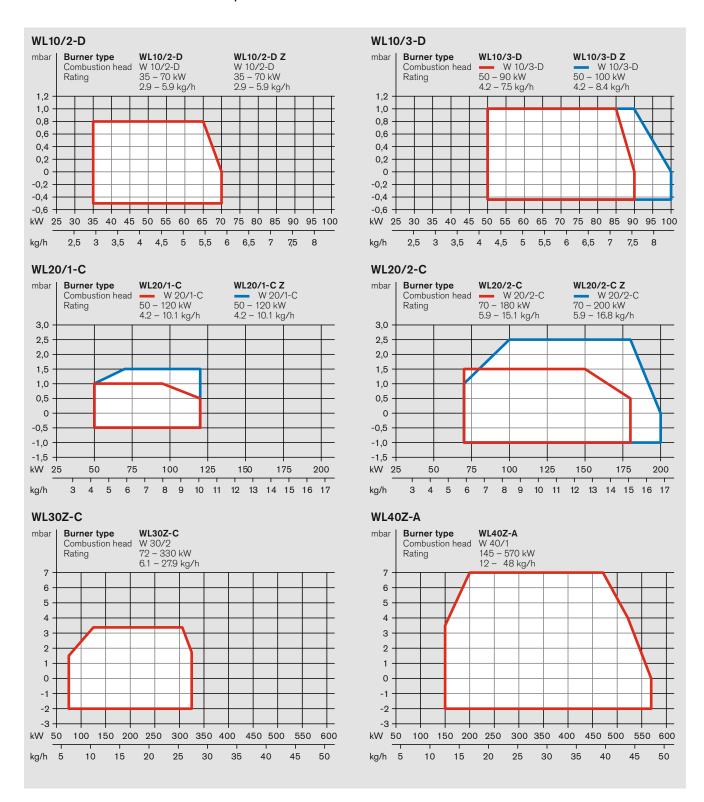
Example: WL30/WL40, version LN (Low NO_x)

Model overview

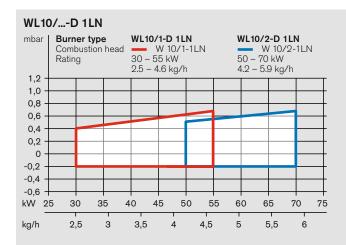
| Burner type | Version | Mode of operation | Rating | Power consumpt. | Weight | Order No. |
|---------------------|---------|------------------------------|--------------|-----------------|---------|--------------|
| Standard | | | | · | | |
| WL10/2-D | | Single-stage | 35 - 70 kW | 0.13 kW | 14.0 kg | 241 111 22 |
| WL10/2-D | | Single-stage with servomotor | 35 - 70 kW | 0.13 kW | 14.0 kg | 241 111 20 |
| WL10/2-D | Z | Two-stage with servomotor | 35 - 70 kW | 0.13 kW | 14.0 kg | 241 111 23 |
| WL10/3-D | | Single-stage | 50 - 90 kW | 0.13 kW | 14.0 kg | 241 110 31 |
| WL10/3-D | | Single-stage with servomotor | 50 - 90 kW | 0.13 kW | 14.0 kg | 241 110 30 |
| WL10/3-D | Z | Two-stage with servomotor | 50 – 100 kW | 0.13 kW | 14.0 kg | 241 110 32 |
| WL20/1-C | | Single-stage | 50 – 120 kW | 0.25 kW | 20.0 kg | 241 210 21 |
| WL20/1-C | | Single-stage with servomotor | 50 – 120 kW | 0.25 kW | 20.0 kg | 241 210 11 |
| WL20/1-C | Z | Two-stage with servomotor | 50 – 120 kW | 0.25 kW | 20.5 kg | 241 213 21 |
| WL20/2-C | | Single-stage | 70 – 180 kW | 0.25 kW | 20.0 kg | 241 210 22 |
| WL20/2-C | | Single-stage with servomotor | 70 – 180 kW | 0.25 kW | 20.0 kg | 241 210 12 |
| WL20/2-C | Z | Two-stage with servomotor | 70 – 200 kW | 0.25 kW | 20.5 kg | 241 213 22 |
| WL30-C | Z | Two-stage | 72 – 330 kW | 0.42 kW | 28.0 kg | 241 313 21 |
| WL40-A | Z | Two-stage | 145 – 570 kW | 0.62 kW | 37.0 kg | 241 403 21 |
| Low NO _x | | | | | | |
| WL10/1-D 1LN | 1LN | Single-stage | 30 - 55 kW | 0.13 kW | 14.0 kg | 241 110 15 |
| WL10/2-D 1LN | 1LN | Single-stage | 50 - 70 kW | 0.13 kW | 14.0 kg | 241 110 25 |
| WL20/1-C 1LN | Z-1LN | Two-stage | 55 – 130 kW | 0.25 kW | 20.5 kg | 241 213 25 |
| WL30Z-C 4LN | 4LN | Two-stage | 72 – 215 kW | 0.42 kW | 28.0 kg | 241 313 26 |
| WL40Z-A 1LN | 1LN | Two-stage | 120 – 355 kW | 0.62 kW | 37.0 kg | 241 403 25 |

See price list for special equipment

Burner selection WL10 to WL40, standard version



Burner selection WL10 to WL40, Low NO_x version

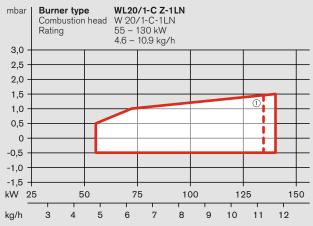


Capacity graphs are certified in accordance with EN 267.

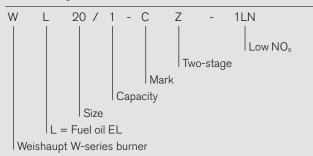
Stated ratings are based on an air temperature of 20 °C and an installation of 500 m above sea level.

Stated oil throughputs are based on a calorific value of 11.91 kWh/kg for fuel oil EL.

WL20/1-C Z-1LN

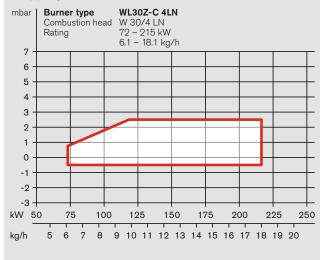


Model designation



① Limitation for Switzerland: For use with three-pass heat exchangers only.

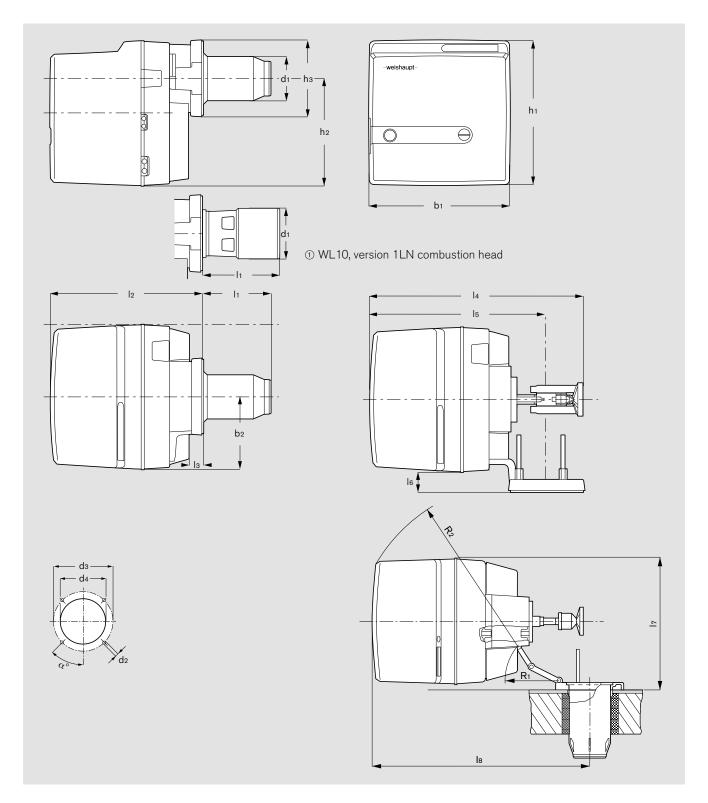
WL30Z-C 4LN



WL40Z-A 1LN



Dimensions



| Burner type | Dim | Dimensions in mm | | | | | | | | | | | | | | | | | | | | | | | |
|---------------------|-----|------------------|------|------------|----------------|------------|-----|-----|-----|----------------|-----|-----|-----|-----|-----|-----|----------------|-------|-----|-----|-----|----------------|----------------|----------------|----|
| | Ĭ1 | l 2 | lз | I 4 | l ₅ | l 6 | 17 | ls | b1 | b ₂ | рз | h1 | h2 | hз | h4 | d1 | d ₂ | dз | | d4 | d5 | d ₆ | R ₁ | R ₂ | α |
| Standard | | | | | | | | | | | | | | | | | | | | | | | | | |
| WL10/2-D | 137 | 344 | 32 | 476 | 398 | 51 | - | _ | 330 | 165 | _ | 353 | 270 | 165 | - | 99 | M8 | 150 – | 170 | 110 | _ | _ | - | - | - |
| WL10/3-D | 140 | 344 | 32 | 476 | 398 | 51 | _ | _ | 330 | 165 | _ | 353 | 270 | 165 | _ | 108 | M8 | 150 – | 170 | 110 | _ | _ | _ | _ | - |
| WL20/1-C | 140 | 393 | 32 | 525 | 434 | 73 | - | - | 358 | 179 | - | 376 | 285 | 182 | 183 | 108 | M8 | 170 | | 130 | 123 | 150 | - | - | _ |
| WL20/2-C | 174 | 393 | 32 | 558 | 434 | 73 | _ | _ | 358 | 179 | _ | 376 | 285 | 182 | 183 | 120 | M8 | 170 | | 130 | 123 | 150 | _ | _ | _ |
| WL30Z-C | 172 | 480 | 62 | 640 | 600 | 62 | 460 | 600 | 420 | 226 | 100 | 460 | 342 | _ | - | 127 | M8 | 170 – | 186 | 130 | - | - | 158 | 490 | 45 |
| WL40Z-A | 242 | 577 | 72 | 801,5 | 615 | 72 | 480 | 615 | 450 | 245 | 108 | 480 | 360 | _ | _ | 151 | M10 | 186 - | 200 | 160 | _ | _ | 185 | 570 | 4 |
| Low NO _x | | | | | | | | | | | | | | | | | | | | | | | | | |
| WL10/1-D 1LN | 1 | 344 | 31,5 | 476 | 398 | 51 | - | _ | 330 | 165 | _ | 353 | 270 | 165 | - | 100 | M8 | 150 – | 170 | 110 | _ | _ | - | - | - |
| WL10/2-D 1LN | 2 | 344 | 31,5 | 476 | 398 | 51 | - | - | 330 | 165 | - | 353 | 270 | 165 | - | 108 | M8 | 150 – | 170 | 110 | - | - | - | - | - |
| | ① 2 | 232 - 5 | 252 | 2 2 | 32 - 2 | 257 | | | | | | | | | | | | | | | | | | | |
| WL20/1-C 1LN | 141 | 393 | 32 | 532 | 434 | 73 | - | - | 358 | 179 | - | 376 | 285 | 182 | 183 | 108 | M8 | 170 | | 130 | 123 | 150 | - | - | _ |
| WL30Z-C 4LN | 170 | 480 | 62 | 639 | 600 | 62 | 460 | 600 | 420 | 226 | 100 | 460 | 342 | - | _ | 127 | M8 | 170 – | 186 | 130 | - | - | 158 | 490 | 4 |
| WL40Z-A 1LN | 238 | 577 | 79 | 795 | 615 | 79 | 480 | 615 | 450 | 245 | 108 | 480 | 360 | _ | _ | 151 | M10 | 186 - | 200 | 160 | _ | _ | 185 | 570 | 11 |

Max Weishaupt GmbH 88475 Schwendi Tel +49 7353 830 Fax +49 7353 83358 www.weishaupt.de

Print No. 83**2054**02, March 2011 Printed in Germany. All rights reserved.

Neachells Lane, Willenhall, WV13 3RG Tel (01902) 609841 Fax (01902) 633343

We're right where you need us

The security of a comprehensive service network

Weishaupt equipment is available from good HVAC specialists, with whom Weishaupt works in close partnership. To support the specialists, Weishaupt maintains a large sales and service network, ensuring equipment, spares and service are always available.

Weishaupt are there when you need them. The service department is available to Weishaupt customers around the clock, 365 days a year. A Weishaupt office near you is standing by to answer all your heating questions.

